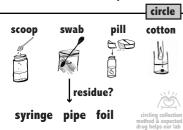
Completely Anonymous

These questions help us analyze samples in the lab. Card info may be public on result website or used for data analysis.



today's date

month date overdose? OD type don't stimulant ves no know opioid describe:

describe color and markings

circle expected drugs heroin fentanyl xylazine M30 coke crack meth amphetamine MDMA ketamine benzo weed carfentanil unknown nitazene

other or FTIR results:

test strip

fent + xvlazine + nitazene + -

benzo + meth + -

powder

crystal pill rock shards tar oil/wax plant/leaf

circle textures

4 chunky shiny flaky dull fine other:

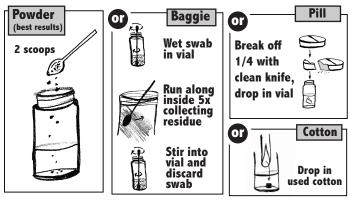
circle & describe sensations typical nice unusual weaker stronger longer unpleasant more up sedating hallucinations odd taste odd smell

city or county

describe:

sample number

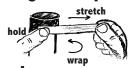
- Unfold cloth, lay out supplies.
- video
- 2 Unpeel tape, unscrew vial.
- 3 Wear gloves to prevent contamination.



No edibles, please. Syringe, foil, and pipe residue also not ideal for analysis.

4 Close vial tightly. Seal using wax tape.

Remove tape from white backing.



- Complete back of this card.

 Card and vial go back in bag.
- 6 Give QR code to donor for results.

 Enter Sample ID for results at https://streetsafe.supply